



Ashford






Estate






The bathroom is one of the most personal spaces in the house. Our aging in place cabinetry combines style with ADA-compliance so that your bathroom can be as distinguished as you are.





Transitional Style that takes the inviting comfort of traditional and the freshness of contemporary and mixes them to create one of the hottest trends in furniture design. This design style creates a warm and casual yet sophisticated look.











Oval Undermount Bowl



Rectangular Undermount Bowl



PR-10

Woodpro offers Cambria® Quartz Tops in twenty different colors









Parkway





We are committed to environmental sustainability and proudly display the Kitchen Cabinet Manufacturer's Association seal as a certified member of the Environmental Stewardship Program. You can breathe easy knowing your Woodpro cabinet has been crafted with the environment in mind.



Kitchen Cabinet Manufacturers Association Environmental Stewardship Program All products impact the environment. For ESP criteria, visit greencabinetsource.com

Contemporary Style fulfills the practical needs of modern life and reflects the spirit of our times
























42" Dresser Vanity · 30" Framed Mirror with Lights · Edgewood Door and Drawer · Maple · Painted White · Preston Quartz · Optional Queen Anne legs, hardware, and globes Traditional Style speaks of fine woodworking, craftsmanship and

Traditional Style speaks of fine woodworking, craftsmanship and graceful lines found in both overlay and molding overlay construction types.









You'll never look at gray the same way again. Our eight shades of gray offer sleek and sophisticated styling to complement your bathroom beautifully.





Door Styles

Edgewood (E) Solid Recessed Bead Edge



Ridgefield (R) Solid



Fairfax (F) Solid Raised Bead Edge



Shaker (S)



Gentry (G)

Available Door Styles:

Heirloom (H)

Available Door Styles:

E · F · L · O · P · S · W

 $\mathsf{E}\cdot\mathsf{F}\cdot\mathsf{L}\cdot\mathsf{O}\cdot\mathsf{P}\cdot\mathsf{R}\cdot\mathsf{S}$

Lawton (L) Solid Raised Walnut Pegs



Wilton (W) Solid'



Old Town (O) Solid Recessed Walnut Pegs



Zenith (Z) Solid Slab



Prestige (P) Solid









Monterey (M)





Valencia (V)

Recommended

Best Seller





Nottingham (N)





Wood Species in Collections



Cherry (C) 15 Colors



Cherry Rustic (D) 15 Colors



Maple (M) 25 Colors



Door Styles in Collections

Overlay Collections

Molding Overlay Collections

Ashford (A)


Available Door Styles:



Estate (E) Available Door Styles:



Ovation (O) Available Door Styles:



Parkway (P) Available Door Styles:









able Collections

Hardware







Options

We have numerous design options. Here is a sampling of some of the options we offer:



Crown next to wall



Door hinge side change



3" side stile extension



Dresser vanity next to wall



Carved on-lay





5" Square Tapered Legs



5" Metal Legs

Furniture Legs



Ball & Claw Leg



Queen Anne Leg (Optional only)



Square Tapered Leg

Vanity Side Moldings Plain with Top Plythe Block Split Column with Top Plythe Block Fluted with Rope with Top Plythe Block







Estate





Nottingham

Premier Features

- Solid cherry, hickory, maple or oak wood:
 - Dresser vanity and furniture doors, drawer fronts, false drawer front, ends, face frame, sill, legs, side moldings and top moldings.
 - Vanity doors, drawer fronts, false drawer front, face frame, skirt, side moldings and top molding.
 - Mirrored Cabinet, Framed Mirror and Light - doors, light front, crown molding, sill, side moldings and top molding.
 - Linen Cabinetry doors, drawer fronts, face frame, crown molding, skirt, aprons, side moldings and top molding.
- Natural finish interior, shelves and drawers.
- Durable catalyzed varnish finish.
- Tall 33 1/2" height vanity.
- Solid 5/8" maple wood drawer box with 5 piece construction.
- Full extension, undermount, soft close drawer glides with lifetime guarantee.
- Drawer bottoms are 1/4" birch veneer plywood.





- Backs on dresser vanities, vanities, linen cabinets, mirrored cabinets and framed mirrors are 1/8" maple laminate
 - Ends of 1/2" cherry, hickory, maple or oak veneer core plywood.
 - Dresser vanities have raised panel ends.
 - Mirrors are beveled.

Crown Molding



Traditional











Eased Edge

Lights

Estate









Light Fitting Choices: Oil-Rubbed Bronze, Satin-Nickel,



Wood Colors

CHERRY (C) & CHERRY RUSTIC (D)



Cherry or Cherry Rustic Auburn Wood Code: C or D Color Code: A-



Cherry or Cherry Rustic Auburn with Black Glaze Wood Code: C or D Color Code: AB



Cherry or Cherry Rustic Golden Wood Code: C or D Color Code: G-



Cherry or Cherry Rustic Medium

Wood Code: C or D
Color Code: M-



Cherry or Cherry Rustic Medium with Black Glaze Wood Code: C or D Color Code: MB



Cherry or Cherry Rustic Natural Wood Code: C or D Color Code: N-

CHERRY (C) & CHERRY RUSTIC (D)



Cherry or Cherry Rustic Sable Wood Code: C or D Color Code: S-



Cherry or Cherry Rustic Sable with Black Glaze Wood Code: C or D Color Code: SB



Cherry Rustic Golden Wood Code: D Color Code: G-



Maple Charcoal Paint Wood Code: M Color Code: C-



Wood Code: M Color Code: CB



Maple Maple Charcoal with Black Glaze Charcoal with Pewter Glaze Wood Code: M Color Code: CP



Maple Espresso Wood Code: M Color Code: E-



Maple Golden Wood Code: M Color Code: G-



Maple Black Paint Wood Code: M Color Code: L-



Maple **Black with Pewter Glaze** Wood Code: M Color Code: LP



Maple Medium Wood Code: M Color Code: M-



Maple Medium with Mocha Glaze Wood Code: M Color Code: MM



Maple Powder Gray Wood Code: M Color Code: P-



Sable Wood Code: M Color Code: S-



Maple Sable with Black Glaze Wood Code: M Color Code: SB



Maple Taupe Gray Paint Wood Code: M Color Code: T-



Maple White Paint Wood Code: M Color Code: X-



Maple White with Pewter Glaze
Wood Code: M
Color Code: XP



Maple Biscuit Paint Wood Code: M Color Code: Z-



Maple
Biscuit with Pewter Glaze
Wood Code: M
Color Code: ZP



Oak Golden Wood Code: O Color Code: G-



Oak Medium Wood Code: O Color Code: M-



Oak Quarry Gray with White Glaze Wood Code: O Color Code: QW



Oak White Paint Wood Code: O Color Code: X-

Wood Colors

Most wood-stain-glaze and wood-paint-glaze combinations also available.



Cherry or Cherry Rustic Espresso
Wood Code: C or D
Color Code: E-



Cherry or Cherry Rustic Golden with Black Glaze Wood Code: C or D Color Code: GB





Cherry or Cherry Rustic

Golden with Mocha Glaze Medium with Mocha Glaze

Wood Code: C or D

Color Code: GM

Cherry or Cherry Rustic

Cherry or Ch



Cherry or Cherry Rustic
Sable with Pewter Glaze
Wood Code: C or D
Color Code: SP



Maple Golden with Black Glaze Wood Code: M Color Code: GB



Maple Golden with Mocha Glaze Wood Code: M Color Code: GM



Maple Wood Code: Color Code: M MB



Medium with Black Glaze Medium with Chocolate Glaze Wood Code: Color Code:




Maple Natural Wood Code: M Color Code: N-



Maple Maple Natural with Chocolate Glaze Powder Gray with Black Glaze Wood Code: Color Code:



Wood Code: Color Code:



Maple Powder Gray with Mocha Glaze Taupe Gray with Black Glaze Taupe Gray with Black Glaze Taupe Gray with Mocha Glaze Wood Code: M Wood Code: M Wood Code: M Wood Code: O Wood Code: O Color Code: PM Color Code: TB Color Code: TM Color Code: CP Color Code: CW



Maple Color Code:



Maple Color Code:



Oak Color Code:



Oak Color Code:



Oak Black Wood Code: O Color Code: L-



Oak Medium with Black Glaze O MB Color Code:



Oak **Natural** Wood Code: O Color Code: N-



Oak Powder Gray Paint Wood Code: Color Code:



Oak
Powder Gray with Black Glaze Powder Gray with Mocha Glaze O PB Color Code:



Wood Code: O PM Color Code:



Oak **Sable** Wood Code: Color Code:



Oak Sable with Black Glaze



Oak

Taupe Gray Paint Wood Code: Color Code:



Oak Taupe Gray with Black Glaze
Wood Code: O
Color Code: TB



Oak Taupe Gray with Mocha Glaze Wood Code: O Color Code: TM



Oak White with Pewter Glaze Wood Code: O Color Code: XP



Oak
Biscuit with Pewter Glaze Wood Code: O Color Code: ZP







Drawer Below Doors

On Cover: 60" Wall Mount Vanity · 18" Wall Mount Linen Tower · 24" Mitered Frame Mirrors · Lambiere Collection · Zenith Door · Maple · Espresso · Ferndale Quartz · Optional hardware, crown molding, and reeded glass







Storage Solutions for your Bathroom - some are just less obvious





Woodpro Cabinetry, Inc. 330 Walnut St. Cabool, MO 65689 Phone: 417.962.5127 FAX: 417.962.5332 www.woodpro.com







Product model selection, model search, product photo search and MORE available on our website. Check it out @ woodpro.com

